Patterns and Severity of Motorcycle Accidents Injuries at Tanta University Emergency Hospital

Nadia E. Helal¹, Mohamed A. Shama², and Samah M. Elbastawesy¹

¹ Department of Forensic Medicine and Clinical Toxicology, Faculty of Medicine, Tanta University, Tanta, Egypt.

² Department of Emergency Medicine and Traumatology, Faculty of Medicine, Tanta University, Tanta, Egypt.

AbstractBackground: In last few years especially during the era of COVID 19 pandemic, motorcycle use
has been widely increased either as a mode of transport or for deliveries. However, this increase
leads to proportionate increase in number of traffic accidents. Aim of the study: to analyze
patterns and severity of injuries in patients of motorcycle accidents and evaluate possible
associated factors. Methods: This prospective study was performed at Tanta University
Emergency Hospital including all victims of motorcycle accidents during the period from the
15th February 2021 to the 15th of August 2021.Patients were classified according to their position
during the accidents into 3 major groups motorcyclist (motorcycle driver), passenger
(motorcycle backseat rider) or pedestrian. Data of demographic, injury circumstances, pattern
and severity of injuries in addition to outcome in these patients were reported.
Results: The majority of motorcycle accidents occurred in young middle aged males. Frontal
collision hitting of a vehicle or pedestrians in agriculture road and over speed were the main
injury circumstances. Head injuries were the most commonly reported injuries resulting in

higher mortality rate. Severity of injuries were the most commonly reported injuries resulting in higher mortality rate. Severity of injuries was higher in motorcyclists and was strongly associated with over speed together with absence of helmets or personal protective measures. **Conclusions:** Our study shows that; head injuries were the most commonly reported injuries in motorcycle accidents patients. Over speed and negligence of helmets wear were associated with more severe injuries.

Received in original form: 17 August 2021 Accepted in a final form: 9 November 2021

Key words

Motorcycle accidents, injuries pattern, severity, Helmet use

Introduction

oad traffic accidents (RTAs) were reported by World Health Organization (WHO) as the 8th cause of death in 2016, causing about 1.35 ⊾ million deaths every year. Egypt was reported to be one of the highest countries with RTAs rate in Africa and Middle East as stated by statistics of WHO, (2018). This high incidence of RTAs in Egypt may be due to numerous reasons including poor infrastructure and low quality of the majority of the roads. Additionally, the defect in road maintenance regularly and overcrowded traffic with trucks, motor vehicles, motorcycles, buses, and pedestrians may add factors (Fouda et al., 2017). El Bakash et al., (2016) in Egypt, declared that, motorcycle injuries are the second most common road traffic- related injuries. Motorcycles have been extensively used as mode of transport and in commercial delivery work (Aristizábal et al., 2012). Increase usage of motorcycles particularly in large urban areas could be explained by increase in fuel cost, intense traffic and possibly the low price of compared modes motorcycles to other of transportations (Carrasco et al., 2012). Motorcycle delivery work has been increased during last 2 years due to spread of COVID 19 pandemic. The universal very rapid spread of COVID 19 had obligated many

countries worldwide to lockdown intervals with increase motorcycle delivery work during these intervals (Zafri et al., 2021). Motorcycles are wellthought-out to be the most unsafe means of transportation because of risk of direct energy transmission to either motorcyclists, riders and/or backseat passengers (CDC, 2012). Severity of motorcycle crash injuries could be dependent on different factors related to either motorcycle riders, environmental conditions, vehicle factors, state of roads and or even multifactorial (Oluwadiya et al., 2009; Sanyang et al., 2017). The motorcyclists who lack proper training, operate without a driving license and safety protective measure as helmet usually are at higher risk of RTAs. Driving under effect of drugs and alcohol may play a role also in such collision. Different studies reported that using helmets has decreased the severity of motorcycle injuries and the incidence of related deaths (Chichom-Mefire et al., 2015). Pedestrian's injuries are also common by motorcycles crash. Less precaution taken by pedestrian while crossing roads or walking along the roadside may be risky. Moreover, low public awareness about road use, less walking on pavement and deficiency of footpaths have increased the incidence of pedestrians injuries in

RTAs (Jackson and Mello, 2013; Yousaf *et al.*, 2013). The knowledge about different injury patterns in motorcycle accidents (MCA) would be essential for clinical management of the patients and may also help in distinguishing motorcyclist from riders or pedestrians in motorcycle crashes. This research aimed to analyze patterns and severity of injuries in patients of motorcycle accidents and evaluate possible associated factors.

Patients and Methods

This prospective observational research was performed at Tanta University Emergency Hospital during the period from the 15th February 2021 to the 15th of August 2021. The study was conducted after obtaining approval of the medical research ethical committee of Tanta Faculty of Medicine (approval number, 34455/2/21). Data were obtained from the patient him/herself or guardians after obtaining a written informed consent from the patient or guardians if not compatible. Some injuries photographs were taken from patients after obtaining his/her consent. The confidentiality of patients' data was preserved by using coding numbers.

Inclusion criteria:

All victims of motorcycle accidents admitted to Tanta University Emergency Hospital during 6 months' study period were included in the study.

Exclusion criteria:

Any patient admitted to Tanta University Emergency Hospital due to any cause rather than motorcycle accidents and any missed patients' records data were excluded from the study.

METHODS:

Patients were classified according to their position during the accidents into 3 major groups: motorcyclist (motorcycle driver), passenger (motorcycle back seat rider) or pedestrian.

The following data have been recorded for every patient:

Demographic data: it includes (age, sex, residence, occupation, special habits as smoking and substance abuse), in addition to delay time till arrival to hospital.

Injury circumstances: including, time of injury (day or nighttime), side of impact: (front, rear or side), accident site (super highway, agricultural road, residential or usual town roads). Use of motor cycle protective gear (helmet, jacket, pants, suits and boots), mechanism of injury (skidding of vehicle, roll over, hit by another vehicle, or tire burst) and accident cause (bad road conditions, over speed, reckless driving, sleepiness and mobile use while driving) also were included.

Vital date/consciousness level: Glasgow Coma Scale (GCS) at admission and clinical stability of the patients were assessed.

Pattern and distribution of injuries were recorded: Craniofacial, neck, thoracic, abdominopelvic, limbs and spine injuries. Severity of injuries: Assessment of injury severity using injury severity score (ISS). This score depends on system of scoring of anatomical injuries of body regions and finally provides a total score for patients with multiple injuries. The ISS score ranged from 0 to 75 and strongly associated with mortality, morbidity, hospital stay and further measures of severity. Major trauma is well-thought-out when ISS> 15 score (Javali *et al.*, 2019). So, patient's injuries were classified into minor and major injuries according to ISS (ISS<15 in minor while ISS> or = 15 in major injuries).

Outcome of patients: primary outcome measures (Improved, died or complicated). Secondary outcome measures (Admission in intensive care unit (ICU), need for intubation and mechanical ventilation, operative intervention and duration of hospital stay).

STATISTICAL ANALYSIS

The collected data were entered into the Statistical Package for Social Sciences (IBM SPSS Statistics), version 26 (IBM Corp., Armonk, N.Y., USA). The Shapiro-Wilk test for normality showed that the continuous numerical variables did not follow the normal distribution. Therefore, these variables were summarized as the median and interquartile range (IQR), and comparisons were performed using the Kruskal-Wallis test (followed by a post-hoc test if significant). Categorical variables were presented as Pearson's frequencies. Chi-square tests for independence, Fisher's exact test, or Fisher-Freeman-Halton exact test were used to inspect the association between two categorical variables as appropriate. A pvalue <0.05 was adopted to interpret the significance of the statistical tests (Hinkle et al., 2003).

Results

Seventy motorcycle accidents patients were included in the current study. They were classified according to their position during motorcycle crash into 3 major groups: motorcyclist group (40 patients, 57.1%), pedestrians (20 patients, 28.6%) and backseat passenger group (10 patients, 14.3%) figure (1).

Table (1): illustrates that median age in motorcycle accidents patients was 22 (about 22.5 in motorcyclist, 36 in backseat passengers and 19 in pedestrians) with no significant difference between the 3 studied groups as regard sociodemographic data as age, residence, special habits, or delayed hospitalization time (p>0.05). However, incidence of motorcycle accidents injuries was higher in males compared to females in the 3 groups. Males accounted for 91.4% of all patients with marked significant difference (p<0.05). All motorcyclists were only male. Delay time to reach emergency department ranged from half an hour to 72 hours with a median one hour in all groups

Table (2): demonstrates different factors related to motorcycle accidents. Day accidents were significantly higher in motorcyclist and backseat passengers, while night accidents were significantly higher in pedestrians (p<0.05). Impact site also showed significant difference in the 3 groups (p<0.05) with highest incidence of frontal collision crash being significantly higher in motorcyclists. Concerning accident cause, over speed accounted for the majority of MCAs in the current study without statistical difference observed among the studied groups (p>0.05). Mechanisms of accidents show high significant difference in the study (p<0.05). Hitting or being hit by a vehicle represent the major mechanism of the accidents in motorcyclist (40%) and pedestrian groups (100%), while motorcycle skidding was the only mechanism in backseat passenger group (100%). Regarding accident site, it was observed that majority of MCAs occurred in the agricultural road (41%).

Table (3): shows some clinical data in the studied groups. The majority of studied patients were clinically stable with no significant difference between the studied groups as regard their clinical stability and consciousness level assessed by GCS(p>0.05). Range of ISS was from (4-52). Median ISS was significantly differed in the three studied groups and was significantly higher in motorcyclist (25) (p<0.05).

Table (4): represents distribution and pattern of injuries in the studied groups. Craniofacial injuries were the highest reported injuries in 82.9% of patients. Different facial injuries (abrasions, contusions, lacerations and even fracture bone) in addition to meningeal hemorrhage were the commonest type of craniofacial injuries (70% and 40% respectively). As regard to chest, abdominopelvic and extremities injuries they were reported in 51.4%, 38.6% and 32.9% of patients, respectively. The most commonly reported chest injuries were lung contusion and pneumothorax (31.4% and 20% respectively). Splenic injuries together intraperitoneal free fluids were the mostly reported abdominopelvic injuries (21.4% and 25.7% respectively). Fracture upper limbs were reported more than lower limb fractures (22.9% and 18.6% respectively). In motorcyclist craniofacial injuries were the commonest injuries (82.5%) followed by abdominopelvic injuries (50%). Whereas, in backseat passenger and pedestrians' chest injuries (50% and 70% respectively) were the second most common injuries after craniofacial injuries (70% and 90% respectively). Figure 2, 3 & 4 show examples of some reported injuries in motorcycle accidents patients in the current study.

Table (5): illustrates primary and secondary outcome (previously explained in methodology) in motorcycle accidents patients. Half number of patients discharged with further follow up. The overall mortality rate in the current study was 21% and the highest was among motorcyclists (60% of all deaths). It was noted that about 14.3 % of patients discharged with permanent infirmity in the form of splenectomy, skull bone defect, nerve palsy, amputated limb or finger or even combination of more than one of them in the same patient as in figure (5). About 82.9% of patients needed ICU admission majority of them were motorcyclists (60.3%). Whereas, only 40% required either intubation and / or mechanical ventilation. The mean duration of hospital stay was 3.7 days and was significantly longer in motorcyclist than other groups (4.5 days). Nearly, 31.4% of the studied patients needed operative intervention, about 36.4% of which reported in pedestrian group.

Table (6): demonstrates correlation of different factors to severity of injuries. Major injuries presented in 52 patients (74.3%) versus minor injuries in 18 patients (25.7%). Frontal impact, over speed, hitting a vehicle and agriculture road accidents were associated with major injuries but with no significant difference (p>0.05). In addition, higher percentage of patients with major injuries (about 63.5%) required ICU admission.

			Tests of significance								
			Cotal = 70)	nassender		torcyclist n = 40)	Pedestrian (n = 20)		Test statistic	р	
Age (years)	Median [IQR] (Range)	22.0 [18.0 - 40.0] (2.0 - 70.0)		36.0 [2.0 - 55.0] (2.0 - 55.0)		22.5 [18.0 - 35.0] (7.0 - 67.0)		19.0 [15.0 - 51.0] (2.5 - 70.0)		0.423 ^a	0.810
Gender	Females	6	8.6%	2	20.0%	0	0.0%	4	20.0%	9.477 ^b	0.007*
	Males	64	91.4%	8	80.0%	40	100.0% ^{\$}	16	80.0%		
Residence	Rural	34	48.6%	5	50.0%	22	55.0%	7	35.0%	2.153 ^b	0.355
Residence	Urban	36	51.4%	5	50.0%	18	45.0%	13	65.0%	2.155	0.555
	None	31	44.3%	5	50.0%	16	40.0%	10	50.0%		
a	Addict	7	10.0%	0	0.0%	6	15.0%	1	5.0%		
Special	Smoker	31	44.3%	5	50.0%	17	42.5%	9	45.0%	3.529 ^b	0.817
habits	Smoker & addict	1	1.4%	0	0.0%	1	2.5%	0	0.0%		
Deless times	Median	1.0		0 1.0		1.0		1.0			
Delay time	[IQR]	[0.5	5 - 1.3]	[1.0 - 1.0]		[0.5 - 1.5]		[0.5 - 2.0]		0.170^{a}	0.919
(hours)	(Range)	[0.5	5 -72.0]	(0.5 - 1.0)		(0.5 - 72.0)		(0.5 - 8.0)			

Table (1): Demographic characteristics of motorcycle accidents patients (n=70)

a: Kruskal-Wallis test; b: Fisher-Freeman-Halton exact test; IQR: interquartile range; n: number; * significant at p<0.05; \$ significant difference from other groups.

					Tests of significance						
		Total (n = 70)		Back seat passenger (n = 10)		Motorcyclist (n = 40)		Pedestrian (n = 20)		Test statistic	р
Time	Day	41	58.6%	10	100.0%	22	55.0%	9	45.0%	9.742 ^a	0.007*
	Night	29	41.4%	0	$0.0\%^{\$}$	18	45.0%	11	55.0%	2.7.12	0.007
	Frontal	40	57.1%	5	50.0%	26	65.0%	9	45.0%		
Impact side	Lateral	15	21.4%	5	50.0% ^{\$}	5	12.5%	5	25.0%	16.580^{a}	0.004*
(front/rear/side)	Rear	8	11.4%	0	0.0%	2	5.0%	6	30.0%	10.500	0.001
	Roll over	7	10.0%	0	0.0%	7	17.5% ^{\$}	0	0.0%		
Accident cause	Bad road conditions	23	32.9%	5	50.0%	12	30.0%	6	30.0%		
	Over speed	31	44.3%	5	50.0%	19	47.5%	7	35.0%		
	Reckless driving	13 18.6%		0	0 0.0%		20.0%	5	25.0%	5.733 ^a	0.423
	Sleepiness	3	4.3%	0	0.0%	1	2.5%	2	10.0%		
	Hit with/by vehicle	36	51.4%	0	0.0% ^{\$}	16	40.0%	20	100.0% \$		
Mechanism of accident	Hit an electric pole	3	4.3%	0	0.0%	3	7.5%	0	0.0%	52.337 ^a	<0.001*
accident	Rollover accident	16	22.9%	0	0.0%	16	40.0% ^{\$}	0	0.0%		
	Skidding	15	21.4%	10	100.0% ^{\$}	5	12.5%	0	0.0%		
	Agricultural road	29	41.4%	2	20.0%	15	37.5%	12	60.0%		
Accident site	Highway road	12	17.1%	5	50.0%	7	17.5%	0	0.0%		
	Residential area	6	8.6%	0	0.0%	5	12.5%	1	5.0%	16.617 ^a	0.016*
	Super highway	12	17.1%	3	30.0%	7	17.5%	2	10.0%		
	Usual town roads	11	15.7%	0	0.0%	6	15.0%	5	25.0%		

a: *Fisher-Freeman-Halton exact test; n: number; * significant at p<0.05; \$ significant difference from other groups.*

Table (3): Clinical data of motorcycle accidents patients (n=70)

				Tests of significance							
		Total (n = 70)Back seat passenger (n = 10)		Motorcyclist (n = 40)		Pedestrian (n = 20)		Test statistic	р		
	Shocked	1	1.4%	0	0.0%	1	2.5%	0	0.0%		
Clinical stability	Stable	43	61.4%	8	80.0%	25	62.5%	10	50.0%	3.793 ^a	0.471
stability	Unstable	26	37.1%	2	20.0%	14	35.0%	10	50.0%		
	Median	1	11		13		11		8		
GCS	[IQR]	[5 -	- 14]	[11 - 15]		[6 - 14]		[3 - 13]		5.776 ^b	0.056
	(Range)	(3 - 15)		(11 - 15)		(3 - 15)		(3 - 15)			
	Median 24		19 c		25d,e		19c			0.045*	
ISS	[IQR]	[14	- 29]	[4 - 20]		[19 - 33]		[9 - 27]		6.183 ^b	0.045*
	(Range)	(4 -	- 52)	(4 - 29)		(9 - 52)		(8 - 49)			

a: Fisher-Freeman-Halton exact test; b: Kruskal-Wallis test; c: significant difference from motorcyclists, d: significant difference from passengers; e: significant difference from pedestrians; IQR: interquartile range; n: number, ISS: Injury Severity Score, GCS: Glasgow Coma Scale.

				Patie	ent type				Tests of significance		
	Total (n = 70)		back seat passenger (n = 10)		Motorcyclist (n = 40)		Pedestrian (n = 20)		Test statistic	р	
<u>Craniofacial</u>	58	82.9%	7	70.0%	33	82.5%	18	90.0%	1.929 ^a	0.405	
Scalp lesions	9	12.9%	2	20.0%	4	10.0%	3	15.0%	1.223 ^a	0.686	
Fracture skull	25	35.7%	5	50.0%	12	30.0%	8	40.0%	1.718 ^a	0.443	
Meningeal haemorrhage	28	40.0%	5	50.0%	16	40.0%	7	35.0%	0.691 ^a	0.699	
Brain edema	11	15.7%	0	0.0%	5	12.5%	6	30.0%	4.510 ^a	0.094	
Intracerebral hematoma	6	8.6%	0	0.0%	5	12.5%	1	5.0%	1.276 ^a	0.585	
Brain contusion	26	37.1%	5	50.0%	12	30.0%	9	45.0%	2.206 ^a	0.349	
Pneumoencephalus	2	2.9%	0	0.0%	2	5.0%	0	0.0%	1.015 ^a	0.669	
Facial injuries	49	70.0%	7	70.0%	29	72.5%	13	65.0%	0.479 ^a	0.874	
Chest	36	51.4%	5	50.0%	17	42.5%	14	70.0%	4.030 ^a	0.136	
Surgical emphysema	1	1.4%	0	0.0%	0	0.0%	1	5.0%	2.617 ^a	0.429	
Fracture chest bone	9	12.9%	3	30.0%	2	5.0% ^{\$}	4	20.0%	5.895 ^a	0.045*	
Lung contusion	22	31.4%	3	30.0%	11	27.5%	8	40.0%	1.058 ^a	0.585	
Pneumothorax	14	20.0%	5	50.0% ^{\$}	8	20.0%	1	5.0%	7.674 ^a	0.017*	
Hemothorax	11	15.7%	3	30.0%	5	12.5%	3	15.0%	1.988 ^a	0.428	
Pulmonary hemorrhage	2	2.9%	0	0.0%	2	5.0%	0	0.0%	1.015 ^a	0.669	
Abdominopelvic	27	38.6%	2	20.0%	20	50.0%	5	25.0%	4.952 ^a	0.085	
IPFF	18	25.7%	0	0.0%	13	32.5%	5	25.0%	4.542 ^a	0.099	
Splenic injuries	15	21.4%	2	20.0%	11	27.5%	2	10.0%	2.343 ^a	0.382	
Hepatic injuries	1	1.4%	0	0.0%	1	2.5%	0	0.0%	1.231 ^a	1.000	
Pelvic injuries	7	10.0%	0	0.0%	6	15.0%	1	5.0%	1.898 ^a	0.321	
Extremities	23	32.9%	0	$0.0\%^{\$}$	15	37.5%	8	40.0%	6.344 ^a	0.044*	
Fracture upper limb	16	22.9%	0	0.0%	9	22.5%	7	35.0%	4.581 ^a	0.079	
Fracture lower limb	13	18.6%	0	0.0%	7	17.5%	6	30.0%	3.733 ^a	0.143	

Table (4): Pattern and distribution of injuries in motorcycle accidents patients (n=70)

a: Fisher-Freeman-Halton exact test; n: number; * significant at p < 0.05; \$ significant difference from other groups, IPFF: Intra Peritoneal Free Fluid.

Table (5): Outcome in motorcycle accidents patients (n=70)
--

	Total (n = 70)	Motorcyclist (n = 40)	passenger $(n = 10)$	Pedestrian (n = 20)	Test of significance	Р
Discharged free	10 (14.3%)	3 (7.5%)	3 (30.0%)	4 (20.0%)	4.256 ^a	0.112
Discharged with further follow up	35 (50.0%)	22 (55.0%)	6 (60.0%)	7 (35.0%)	2.600 ^b	0.273
Discharged with complication and or permanent infirmity	10 (14.3%)	6 (15.0%)	1 (10.0%)	3 (15.0%)	0.195 ^a	1.000
Died	15 (21.4%)	9 (22.5%)	0 (0.0%)	6 (30.0%)	3.590 ^a	0.132
ICU admission	58 (82.9%)	35 (87.5%)	7 (70.0%)	16 (80.0%)	2.140 ^a	0.365
Intubation and mechanical ventilation	28 (40.0%)	16 (40.0%)	5 (50.0%)	7 (35.0%)	0.691 ^a	0.699
Duration of hospital stay (days)	$3.7 \\ [2.0 - 6.9] \\ (0.1 - 22.0)$	$\begin{array}{c} 4.5 \\ \hline [2.2 - 8.4] \\ (0.1 - 22.0) \end{array}$	4.4 [3.5 - 6.9] (1.6 - 15.0)	$\begin{array}{c} 2.8 \\ [0.7-4.0] \\ (0.1-7.0) \end{array}$	7.827 °	0.020*
Operative intervention	22 (31.4%)	12 (30.0%)	2 (20.0%)	8 (40.0%)	1.255 ^a	0.545

a: Fisher-Freeman-Halton exact test; b: Pearson's Chi-square test; n: number; * significant at p<0.05; c: Kruskal-Wallis test; d: significant difference from motorcyclists; e: significant difference from pedestrians, ICU: Intensive Care Unit.

			Sever	Tests of significance			
			ajor = 52)		finor (= 18)	Test statistic	р
	Frontal	30	57.7%	10	55.6%		
Impost side	Lateral	8	15.4%	7	38.9%	5.830 ^a	0.100
Impact side	Rear	7	13.5%	1	5.6%	5.850	0.100
	Roll over	7	13.5%	0	0.0%		
	Bad road conditions	15	28.8%	8	44.4%		
A anidant annas	Over speed	27	51.9%	4	22.2%	7.019 ^a	0.061
Accident cause	Reckless driving	7	13.5%	6	33.3%	7.019	0.001
	Sleepiness	3	5.8%	0	0.0%		
	Hit a vehicle	24	46.2%	12	66.7%		
Mechanism of	Hit an electric pole	3	5.8%	0	0.0%	2.112 ^a	0.549
accident	Rollover accident	13	25.0%	3	16.7%	2.112	0.349
	Skidding	12	23.1%	3	16.7%		
	Agricultural road	21	40.4%	8	44.4%		
	High way road	12	23.1%	0	0.0%		
Accident site	Residential area	4	7.7%	2	11.1%	6.836 ^a	0.128
	Super high way	7	13.5%	5	27.8%]	
	Usual Town roads	8	15.4%	3	16.7%		
ICU	No	19	36.5%	11	61.1%	3.297 ^b	0.069
ICU	Yes	33	63.5%	7	38.9%	5.297	0.009

Table (6) Correlation of different factors to severity of injuries (n=70)

a: Fisher-Freeman-Halton exact test; b: Pearson's Chi-square test; n: number, ICU: Intensive Care Unit.

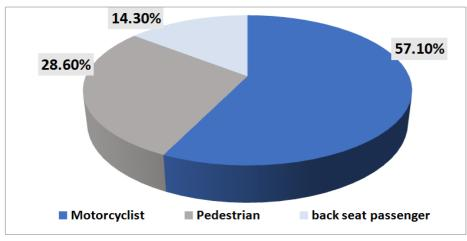


Figure (1): Distribution of the studied motorcycle accidents patients



Figure (2): Bilateral black eye (raccoon eyes), facial abrasions, and fractured dislocated nasal septum in motorcycle accident patient (motorcyclist group).



Figure (3): Computerized Tomography (CT) scan of motorcycle accident patient head (Pedestrain group), showing occipital fissure fracture (black arrow).

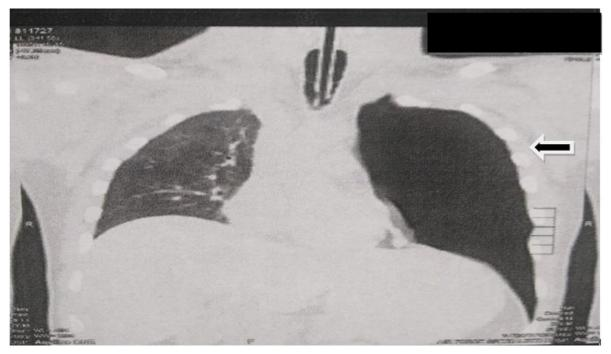


Figure (4): Computerized Tomography (CT) scan of motorcycle accident patient chest (motorcyclists group), showing left lung side pneumothorax (black arrow).

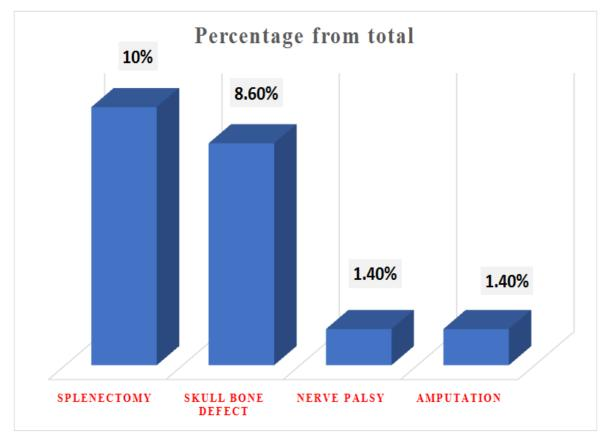


Figure (5): Percentage of different types of permanent infirmity among the studied patients.

Discussion

According to WHO about one million people die every year due to traffic accidents, and 90% are concentrated in low developed countries (WHO, 2018). In last few years, especially during the era of COVID 19 pandemic motorcycle usage has been widely increased either as a mode of transport or for deliveries. However, this increase lead to proportionate increase in number of traffic accidents (Bittar *et al.*, 2020). This study aimed to analyze patterns and severity of injuries in patients of motorcycle accidents and evaluate possible associated factors.

The majority of patients in the current study were motorcyclists followed by pedestrians and backseat passengers, commonly young males. This agreed with results of Alghnam et al., (2019) and Bittar et al., (2020). In addition, Arafa et al., (2020) on their study on 518 drivers in Egypt, reported increased incidence of lapses and mistakes among drivers < 30years. This high prevalence of accidents among young drivers may be attributed to risky driving behavior, over speeding and driving in high-risk environment without wearing protective helmet and clothes (Yousaf et al., 2013). Male predominance in the current study specially among motorcyclists (who were exclusively male) was also observed by Sisimwo, et al., (2014). Males tend to use motorcycles either to travel long distances to work, leisure and delivery commercial work (Yousaf et al., 2013), specially with increased delivery work during COVID19 lockdown (Zafri et al., 2021).

Samadhi and Ruwanpura, (2019) in accordance with our study, reported that day accidents were higher in motorcyclist and backseat passengers, while in our study, night accidents were higher only in pedestrians. In contrast to this, Chichom-Mefire *et al.*, (2015) reported higher incidence of motorcycle accidents during nighttime. This difference in timing of the accidents was explained by Zhang and Hassan, (2019) who stated that some factors may affect incidence of accidents time such as the day of the week, unclear foggy weather conditions and detached asphalt surface in the daytime model. While factors like excessive speed, rainy weather, angle, and U-turn crashes are substantial in the nighttime model.

Frontal crashes hitting a vehicle or pedestrians in agriculture road were the main crash mechanism and location in the current study. This agrees with the results of Yousaf *et al.*, (2013). While Alghnam *et al.*, (2019) reported fall from motorcycle as the main mechanism of injuries in motorcycle injuries in Saudi Arabia. Sisimwo *et al.*, (2014) found that number accidents are higher on highways. The main accident cause in this study was over speed. This came in accordance with previous related studies (Yousaf*et al.*, 2013; Fernando *et al.*, 2017).The current study was carried out in El Gharbia governorate which lies midway along the agricultural road between the two major capitals of Egypt, Cairo and Alexandria. Higher rates of RTAs over this road can be explained by congested traffic over it, bad road conditions with poor road maintenance together with high speed reckless driving of some drivers.

Severity of injuries was higher in motorcyclist group than other groups. Samadhi and Ruwanpura, (2019) reported also higher injury severity in motorcyclist than backseat passengers. However, Chiang *et al.*, (2014) reported no statistically significant difference in the ISS between drivers and backseat passengers. Injury severity are strongly corelate with lack of protective measures such as seat belts, airbags etc. and also the lesser stability of the motorcycle (Samadhi and Ruwanpura, 2019). In addition, the motorcyclist often absorbs all kinetic and compressive energy resulting from the crash. Even with minor collisions, they tend to receive serious injuries (Kudebong *et al.*, 2011).

Craniofacial injuries were the most reported injuries in about 83% of patients in the current study and the commonest in all groups represented mainly with different facial injuries and meningeal hemorrhage. Previous studies described head injuries as the most reported category of injuries in motorcycle accidents (Fitzharris et al., 2009; Sisimwo et al., 2014; Granieri et al., 2020). Unlikely, Alghnam et al., (2019) and Samadhi and Ruwanpura, (2019) reported head injuries as the second most common injuries in motorcycle accidents after extremities injuries. Higher incidence of head injuries in motorcycle accidents because most or even all motorcyclist and backseat passengers did not pay attention to wearing helmets and other safety wears while riding. This would expose them to severe head injuries and high mortality (Weiss et al., 2010). It was ascertained by many researches that helmet usage would be able to decrease head and facial injuries to 50% and also decrease the severity of these injuries (CDC, 2012).

Abdominopelvic injuries were the second most common in motorcyclists. Similar previous results were reported by Liang et al., (2015). Splenic injuries and intraperitoneal free fluid were the mostly reported abdominopelvic injuries while Liang et al., (2015) reported hepatic injuries more common than splenic in motorcycle accidents. In backseat passengers and pedestrians, chest injuries came after head injuries. The most commonly reported chest injuries were lung contusion and pneumothorax. Contrary to this, Fitzharris et al., (2009) reported no or even very minimal differences between riders and backseat passengers in anatomical site and severity of injury. Upper limb fractures were more reported than lower limb fractures while Yousaf et al., (2013) reported higher incidence of lower limb injuries than upper limb in motorcycle accidents. Injuries to vital organs like liver, spleen and lung advocate the importance of their protection in motorcycle riders through wearing protective clothing in addition to helmets to reduce the mortality rates in this population.

In the presenting study, mortality rate was as high as 21 %. Ankarath *et al.*, (2002) in United

Kingdom and Tan Chor Lip *et al.*, (2019) in Malaysia reported lower mortality rates (about 6% and 9% respectively). Studies by Ankarath *et al.*, (2002), and Nwadiaro *et al.*, (2011) established that traumatic brain and abdominal injuries were the major reason for lower survival rates in these types of accidents.

In addition, 14% of patients in the presenting study have been discharged with permanent infirmity in the form of splenectomy, skull bone defect, nerve palsy or amputated limb and even combination of any of them in the same patient. DiMaio and DiMaio, (2001) reported that some motor cyclists to beheaded or having avulsed arms that completely amputated in motorcycle accidents. Alghnam et al., (2019) reported that about 9% of patients injured in motorcycle crashes suffered amputation to a limb, mostly lower limb. Limbs usually stuck in the metal chain of the motorcycle. Limb amputation or any infirmity can affect physical ability in these young patients which may last a lifetime or need long periods of rehabilitation. Adding to the physical disability and economic burden, the significant psychological consequences of these injuries like anxiety and depression on the patients.

About 83% of patients needed ICU admission; the majority of them were motorcyclist. This result agrees with results of Alghnam *et al.*, (2019) but in contrary to Chichom-Mefire *et al.*, (2015) who reported ICU admission of only 6 % and 9% of patients respectively). High incidence of head injuries together with visceral and chest injuries were the indicators of ICU admission.

Mean duration of hospital stay was 3.7 days and was significantly higher in motorcyclist than other groups. Duration of hospitalization is used as a tool of measuring the morbidity and outcome in trauma patients. Long hospitalization period is directly proportionate to trauma severity (Bittar et al., 2020). Prolonged hospitalization is associated in majority of cases by increased consumption of hospital properties together with decrease in productivity of population either due to time spent during hospitalization or due disability of traumatized victims. Hospitalization, in this study, was indicated to existence of head injuries, numerous fractures and other established co-morbidities of the patients. Majority of patients' management were conservative with either skeletal or skin traction, wound care, symptomatic supportive and observational follow up. While others were managed with operative interventions. In the evaluation of medical records, Bittar et al., (2020) in Brazil demonstrated in their study that the average time of hospital stay for motorcycle accidents patients was 9 days (1-20 days), with hospital costs about16, 307 dollar per patient.

Severity of injuries in relation to different factors was studied where, frontal impact, over speed, hitting a vehicle and agriculture road accidents were highly associated with major injuries. Yousaf *et al.*, (2013) and Fernando *et al.*, (2017) reported that over speed, reckless driving, lack of legal license together lack of helmet use and alcohol and drug illicit use as risk factors lead to severe injuries in motorcycle crashes.

Conclusion

Motorcycle accidents are common in young and middle aged males. Day frontal crashes hitting a vehicle or pedestrians in agriculture road and over speed were the main circumstances of motorcycle accidents. Head injuries, abdominopelvic and chest injuries were the commonly reported injuries in the current study. Severity of injuries was higher in motorcyclists than other groups. Over speed, frontal impact at agricultural road together with absence of protective helmets and clothes were associated with major severe injuries and higher mortality in patients of motorcycle accidents.

Recommendations

The current study strongly recommends general public education program about road safety, application of traffic rules specially licensing and helmet use and upgrade of agricultural roads together with regular road maintenance.

References

- Alghnam S, Alsulaim HA, BinMuneif YA, et al. (2019): Injuries following motorcycle crashes at a level-1 trauma center in Riyadh.Annals of Saudi Medicine, 39(3):185–191.
- Ankarath S, Giannoudis PV, Barlow I,et al. (2002): Injury patterns associated with mortality following motorcycle crashes.Injury, 33(6):473-477.
- Arafa A, Saleh LH and Senosy SA. (2020): Age-related differences in driving behaviors among nonprofessional drivers in Egypt.PLOS ONE, 15(9):e0238516.
- Aristizábal D, González G, Suárez JF andRoldán P. (2012): Factors associated with fatal trauma in Medellín (Colombia) motorcyclists, Biomedica: Revista Del Instituto Nacional De Salud, 32(1):112–124.
- Bittar CK, Cliquet A, Costa VSDAD, et al. (2020): Socioeconomic impact of motorcycle accident victims in the emergency room of a hospital (part 2). ActaOrtopédicaBrasileira, 28(3):149-151.
- Carrasco CE, Godinho M, Berti de Azevedo Barros M,et al. (2012): Fatal motorcycle crashes: a serious public health problem in Brazil. World Journal of Emergency Surgery,7(1):S5.
- CDC (Centers for Disease Control and Prevention) (2012): Helmet use among motorcyclists who died in crashes and economic cost savings associated with state motorcycle helmet laws--United States, 2008-2010. Morbidity and mortality weekly report, 61(23):425–430.
- Chiang VX, Cheng JY, Zhang ZC and Teo LT (2014): Comparison of severity and pattern of injuries between motorcycle riders and their pillions: A matched study. Injury, 45(1):333–337.
- Chichom-Mefire A, Atashili J, Tsiagadigui JG,et al. (2015): A prospective pilot cohort analysis of crash characteristics and pattern of injuries in riders and pillion backseat passengers involved in motorcycle crashes in an urban area in Cameroon: lessons for prevention. BMC Public Health, 15(1):915.

- DiMaio D and DiMaio V (2001): Forensic Pathology. 2nd ed. United Kingdom: CRC Press.
- El Bakash OH, Kabbash AM, El Gohary MSA and Hafez ASAF (2016): Evaluation of the patterns of injuries in road traffic accidents in great cairo, egypt.The Egyptian Journal of Forensic Sciences and Applied Toxicology, 16(2):79–95.
- Fernando DM, Tennakoon SU, Samaranayake AN and Wickramasinghe M(2017): Characteristics of road traffic accident casualties admitted to a tertiary care hospital in Sri Lanka. Forensic Science, Medicine, and Pathology, 13(1): 44– 51.
- Fitzharris M, Dandona R, Kumar GA andDandona L (2009): Crash characteristics and patterns of injury among hospitalized motorised twowheeled vehicle users in urban India.BMC public health, 9:11.
- FoudaE, Youssef M,Emile S, et al. (2017): Pattern of major injuries after motorcycle accidents in Egypt: The Mansoura Emergency Hospital experience. Trauma, 19(1):39–45.
- Granieri SS, Reitano EE, Bindi FF, et al. (2020): Motorcycle-related trauma:effects of age and site of injuries on mortality. A single-center, retrospective study. World journal of emergency surgery, 15(1): 18.
- Hinkle D, Wiersma W and Jurs SG (2003):Applied Statistics for the Behavioral Sciences. 5thed. Boston: Houghton Mifflin.
- Jackson TL and Mello MJ (2013): Injury patterns and severity among motorcyclists treated in US emergency departments, 2001-2008: a comparison of younger and older riders. Injury Prevention: Journal of the International Society for Child and Adolescent Injury Prevention, 19(5): 297–302.
- Javali RH, Krishnamoorthy, Patil A,et al. (2019): Comparison of Injury Severity Score, New Injury Severity Score, Revised Trauma Score and Trauma and Injury Severity Score for Mortality Prediction in Elderly Trauma Patients. Indian Journal of Critical Care Medicine: Peer-Reviewed, Official Publication of Indian Society of Critical Care Medicine, 23(2):73–77.
- Kudebong M, Wurapa F, Nonvignon J, et al. (2011): Economic burden of motorcycle accidents in Northern Ghana. Ghana Medical Journal, 45(4):135–142.
- Liang CC, Liu HT, Rau CS, et al. (2015): Motorcyclerelated hospitalization of adolescents in a Level I trauma center in southern Taiwan: a crosssectional study.BMC Pediatrics, 15(1):105.
- Nwadiaro HC, Ekwe KK, Akpayak IC, Shitta H (2011): Motorcycle injuries in north-central Nigeria.Nigerian Journal of Clinical Practice, 14(2):186.
- Oluwadiya KS, Kolawole IK, Adegbehingbe OO,et al. (2009): Motorcycle crash characteristics in Nigeria: implication for control.Accident; Analysis and Prevention, 41(2):294–298.

- Samadhi DAH and Ruwanpura PR (2019): Analysis of Injury Patterns of Motorcycle Riders Admitted to Teaching Hospital, Karapitiya, Sri Lanka.Medico-Legal Journal of Sri Lanka, 7(2):42.
- Sanyang E, Peek-Asa C, Bass P, et al. (2017): Risk Factors for Road Traffic Injuries among Different Road Users in the Gambia. Journal of Environmental and Public Health: 8612953.
- Sisimwo PK, Mwaniki PK and Bii C (2014): Crash characteristics and injury patterns among commercial motorcycle users attending Kitale level IV district hospital, Kenya. Pan African Medical Journal, 19.
- Tan Chor Lip H, Tan JH, Mohamad Y, *et al.* (2019): Clinical characteristics of 1653 injured motorcyclists and factors that predict mortality from motorcycle crashes in Malaysia.Chinese Journal of Traumatology, 22(2):69–74.

- Weiss H, Agimi Y and Steiner C (2010): Youth motorcycle-related brain injury by state helmet law type: United States, 2005-2007.Pediatrics, 126(6):1149–1155.
- WHO (2018): Global status report on road safety 2018. Available at: https://www.who.int/newsroom/fact-sheets/detail/road-traffic-injuries. accessed at 20 March 2021.
- Yousaf M, Iqbal M, Akram Mand Choudhary R (2013): Pattern of orthopaedic injuries in motorcycle accidents.Annals of Punjab Medical College, 7(1):77–84.
- Zafri N, Khan A, Jamal Sh and AlamB (2021): Impact of COVID-19 Pandemic on Motorcycle Purchase in Dhaka, Bangladesh.Frontiers in Future Transportation, 2: 646664.
- Zhang K and Hassan M (2019): Crash severity analysis of nighttime and daytime highway work zone crashes.PLOS ONE., 14(8): e0221128.

أنماط وشده الإصابات في مصابى حوادث الدراجات الناريه بمستشفى الطوارئ الجامعي بطنطا

نادیه عزت هلال ۱ و محمد عبد الهادي شامه وسماح ماهر البسطویسی ا

الملخص العربي

مقدمة: في السنوات القليلة الماضية ،تبين إزدياد استخدام الدراجات النارية على نطاق واسع إما كوسيلة للتنقل أو للتجارة وتوصيل الطلبات للمحال والمنازل وغيرها خاصة مع انتشار جائحة كورونا . ولقد أدت هذه الزيادة إلى زيادة في معدلات حوادث الطرق.

الهدف من الدراسة: كان الهدف الرئيسي من الدراسة الحالية هو تحليل أنماط وشدة الإصابات لدى مصابي حوادث الدراجات النارية وتقييم العوامل المحتملة المرتبطة بشدة تلك الإصابات.

طريقة البحث: تم إجراء هذه الدراسة في مستشفى الطوارئ الجامعي بطنطا وشملت جميع مصابى حوادث الدراجات النارية خلال الفترة من ١٥ فبراير ٢٠٢١ إلى ١٥ أغسطس ٢٠٢١.ولقد تم تصنيف المصابين حسب وضعهم أثناء الحادث إلى ثلاث مجموعات رئيسية هي: سائق الدراجة النارية ، الراكب (راكب المقعد الخلفي للدراجات النارية) أو المشاة. وتم تسجيل البيانات الشخصية الخاصة بالمصابين وكذلك ظروف وأليه وأسباب التصادم ونمط وشدة الإصابات بالإضافة إلى نتائج الإصابة لهؤلاء المصابين.

النتائج: أغلب حوادث الدراجات النارية في هذه الد راسة حدثت لمن هم في منتصف العمر من الذكور. بالإضافة إلى أن التصادم الأمامي بالسيارات أو بالمشاة في الطريق الزراعي والسرعة الزائدة هي الظروف المتصلة بغالبية الحوادث في هذا البحث. وكانت إصابات الرأس أكثر الإصابات شيوعًا مما أدى إلى ارتفاع معدل الوفيات. ولقد لوحظ أيضاً أن شدة الإصابات كانت أعلى في سائقي الدراجات النارية وكانت مرتبطة بالسرعة الزائدة مع عدم الالتزام بخوذات الرأس أو تدابير الحماية الشخصية.

الإستنتاجات: تظهر الدراسة الحالية أن إصابات الرأس كانت أكثر أنواع الإصابات شيوعًا بين مرضى حوادث الدراجات النارية.وأن هناك إرتباطا وثيقا بين شدة الإصابات وسرعة القيادة الزائدة والإهمال في إرتداء خوذات الرأس.

مدرس طب شرعي وسموم إكلينكيه، كليه الطب، جامعة طنطا

مدرس طب الطوارئ والأصابات، كليه الطب، جامعه طنطا